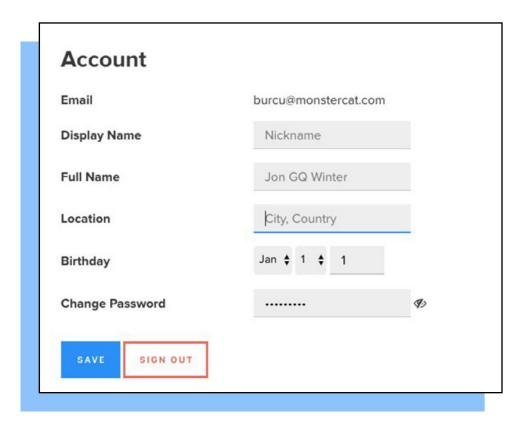
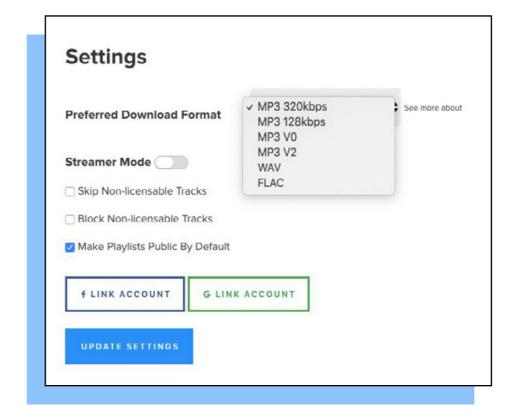


# **Gold Walkthrough**



## STEP 01

Fill out the required information to create an account and store your password somewhere safe.



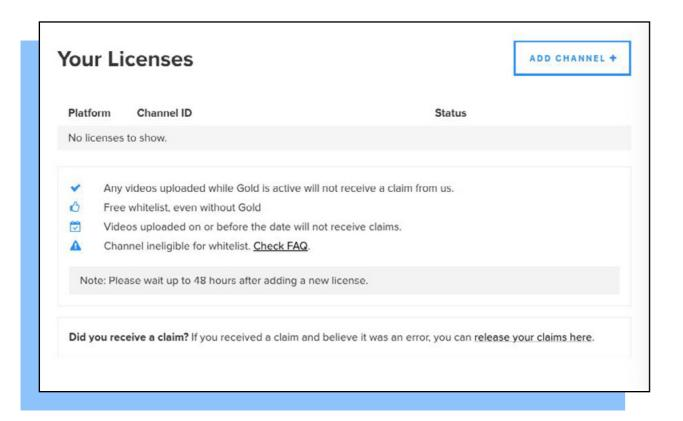
## **STEP 02**

Through **ACCOUNT**, you can choose your **Preferred Download**Format under **Settings**.

If you would like to filter your search to only licensable music, you can block non-licensable tracks by turning on Streamer Mode. We highly recommend content creators do this, as non-licensable tracks used may receive claims.



# **Gold Walkthrough**



#### STEP 03

Now, let's add your **channels** to get licensed. Under **LICENSES**, click ADD CHANNEL. Choose the platform of your choice, SELECT OTHER as your Category, enter your Channel ID, and click **SUBMIT**. We support YouTube, Twitch and Mixer. If you don't know your Channel ID, you can find it **here** (e.g., UCJ6td3C9QIPO9O\_J5dF4ZzA).

P.S. You can add up to 6 owned channels under your Gold Subscription.

### **STEP 04**

If you would like to mention Monstercat in your video's description, here's the crediting format:

Music provided by Monstercat:

[ARTIST - TRACK]

https://youtube.com/monstercat

https://youtube.com/monstercatinstinct

#### STEP 05

If you want to learn more about Gold features, please click the GOLD icon down below. For to access to your merchandise discounts, subreddit flair, or Discord role, you can do so <a href="https://example.com/here">here</a>. Enjoy the array of music selection at your fingertips for endless content creation opportunities!



